COMPASS

September 2022

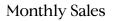
## Upper Brookville Market Insights

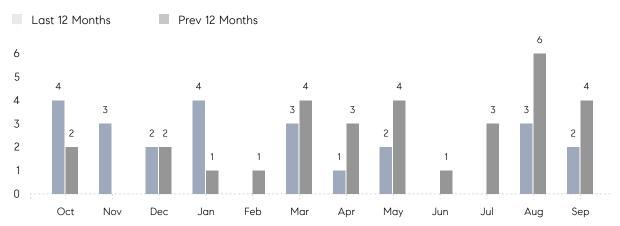
## Upper Brookville

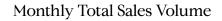
NASSAU, SEPTEMBER 2022

## **Property Statistics**

		Sep 2022	Sep 2021	% Change
Single-Family	# OF SALES	2	4	-50.0%
	SALES VOLUME	\$3,678,000	\$7,650,000	-51.9%
	AVERAGE PRICE	\$1,839,000	\$1,912,500	-3.8%
	AVERAGE DOM	51	113	-54.9%









COMPASS

 $\sim$   $\sim$   $\sim$   $\sim$   $\sim$ / / / / / / / //// | | | | | / ------

Compass makes no representations or warranties, express or implied, with respect to future market conditions or prices of residential product at the time the subject property or any competitive property is complete and ready for occupancy or with respect to any report, study, finding, recommendation or other information provided by Compass herein. Moreover, no warranty, express or implied, is made or should be assumed regarding the accuracy, adequacy, completeness, legality, reliability, merchantability or fitness for a particular purpose of any information, in part or whole, contained herein. All material is presented with the understanding that Compass shall not be deemed to provide legal, accounting or other professional services. This is not intended to solicit the purchase or sale of any property. Any and all such warranties are hereby expressly disclaimed. Equal Housing Opportunity.

© Compass. All Rights Reserved. This information may not be copied, used or distributed without Compass' consent.